
ANNUAL FINANCIAL STATEMENTS

YEAR ENDED MAY 31, 2020



May 31, 2020

Table of Contents

Table of Contents

Independent Auditors' Report
Management Discussion and Analysis (MD&A)
Basic Financial Statements
Government-Wide Financial Statements
Statement of Net Position
Statement of Activities
Financial Statements
Balance Sheet-Governmental Funds
Reconciliation of the Governmental Fund Balance Sheet Total Fund Balances to the Statement of Net Position
Statement of Revenues, Expenditures and Changes in Fund Balance- Governmental Funds
Reconciliation of the Statement of Revenues, Expenditures and Changes in Fund Balances of Governmental Funds to the Statement of Activities
Notes to the Financial Statements
Required Supplementary Information
Statement of Revenues and Expenditures – Budget to Actual (Budgetary Basis – General Fund)34
Notes to Statement of Revenues and Expenditures – Budget to Actual (Budgetary Basis – General Fund)
Supplementary Information
Non-Major Governmental Funds – Combining Balance Sheet
Non-Major Governmental Funds Combining Statement of Revenues, Expenditures and Changes in Fund Balance
Independent Auditor's Report on Internal Control Over Financial Reporting and on Compliance and Other Matters Based on an Audit of Financial Statements Performed in Accordance with <i>Government Auditing Standards</i>

HAGUE, SAHADY & CO., P.C.

CERTIFIED PUBLIC ACCOUNTANTS
126 President Avenue
Fall River, MA 02720
TEL. (508) 675-7889
FAX (508) 675-7859
www.hague-sahady.com

To the Operating Committee of Dunn's Corners Fire District Westerly, Rhode Island

Independent Auditors' Report

We have audited the accompanying financial statements of the governmental activities, each major fund, and the aggregate remaining fund information of the Dunn's Corners Fire District ("the District"), as of and for the year ended May 31, 2020, and the related notes to the financial statements, which collectively comprise the District's basic financial statements as listed in the table of contents.

Management's Responsibility for the Financial Statements

Management is responsible for the preparation and fair presentation of these financial statements in accordance with accounting principles generally accepted in the United States of America; this includes the design, implementation, and maintenance of internal control relevant to the preparation and fair presentation of financial statements that are free from material misstatement, whether due to fraud or error.

Auditor's Responsibility

Our responsibility is to express opinions on these financial statements based on our audit. We conducted our audit in accordance with auditing standards generally accepted in the United States of America and the standards applicable to financial audits contained in *Government Auditing Standards*, issued by the Comptroller General of the United States. Those standards require that we plan and perform the audit to obtain reasonable assurance about whether the financial statements are free of material misstatement.

An audit involves, performing procedures to obtain audit evidence about the amounts and disclosures in the financial statements. The procedures selected depend on the auditor's judgment, including the assessment of the risks of material misstatements of the financial statements, whether due to fraud or error. In making those risk assessments, the auditor considers internal control relevant to the entity's preparation and fair presentation of the financial statements in order to design audit procedures that are appropriate in the circumstances, but not for the purpose of expressing an opinion on the effectiveness of the entity's internal control. Accordingly, we express no such opinion. An audit also includes evaluating the appropriateness of accounting procedures used and the reasonableness of significant accounting estimates made by management, as well as evaluating the overall presentation of the financial statements.

We believe that the audit evidence we have obtained is sufficient and appropriate to provide a basis for our audit opinions.

Opinions

In our opinion, the financial statements referred to above present fairly, in all material respects, the respective financial position of the governmental activities, each major fund, and the aggregate remaining fund information of the Dunn's Corners Fire District as of May 31, 2020, and the respective changes in financial position for the year then ended in accordance with accounting principles generally accepted in the United States of America.

Other Matters

Required Supplementary Information

Accounting principles generally accepted in the United States of America require that the management's discussion and analysis, budgetary comparison information, on the pages indicated on the table of contents of this report, be presented to supplement the basic financial statements. Such information, although not a part of the basic financial statements, is required by the Governmental Accounting Standards Board, who considers it to be an essential part of the financial reporting for placing the basic financial statements in an appropriate operational, economic, or historical content. We have applied certain limited procedures to the required supplementary information in accordance with auditing standards generally accepted in the United States of America, which consisted of inquiries of management about the methods of preparing the information and comparing the information for consistency with management's responses to our inquiries, the basic financial statements, and other knowledge we obtained during our audit of the basic financial statements. We do not express an opinion or provide any assurance on the information because the limited procedures do not provide us with sufficient evidence to express an opinion or provide any assurance.

Other Information

Our audit was conducted for the purpose of forming opinions on the financial statements that collectively comprise the Dunn's Corners Fire District's basic financial statements. The supplementary statements are presented for purposes of additional analysis and are not a required part of the basic financial statements.

The combining and individual nonmajor fund financial statements are the responsibility of management and were derived from and relate directly to the underlying accounting and other records used to prepare the basic financial statements. Such information has been subjected to the auditing procedures applied in the audit of the basic financial statements and certain additional procedures, including comparing and reconciling such information directly to the underlying accounting and other records used to prepare the basic financial statements or to the basic financial statements or to the basic financial statements themselves, and other additional procedures in accordance with auditing standards generally accepted in the United States of America. In our opinion, the combing and individual nonmajor fund financial statements are fairly stated, in all material respects, in relation to the basic financial statements as a whole.

Other Reporting Required by Government Auditing Standards

In accordance with *Government Auditing Standards*, we have also issued our report dated October 19, 2020 on our consideration of the Dunn's Corners Fire District's internal control over financial reporting and on our tests of its compliance with certain provisions of laws, regulations, contracts, and grant agreements and other matters. The purpose of that report is to describe the scope of our testing of internal control over financial reporting and compliance and the results of that testing, and not to provide an opinion on internal control over financial reporting or on compliance. That report is an integral part of an audit performed in accordance with *Government Auditing Standards* in considering the Dunn's Corners Fire District's internal control over financial reporting and compliance.

Hague, Sahady & Co., CPA's, P.C.

Hague, Sahady & Co. PC

Fall River, Massachusetts

October 19, 2020

Management's Discussion and Analysis (MD&A)

Year Ended May 31, 2020

The Governmental Accounting Standards Board (GASB) is the authoritative standard setting body that provides guidance on how to prepare financial statements in conformity with generally accepted accounting principles (GAAP). Users of these financial statements (such as investors and rating agencies) rely on the GASB to establish consistent reporting standards for all governments in the United States. This consistent application is the only way users (including citizens, the media, legislators and others) can assess the financial condition of one government compared to others.

Financial Highlights

- The assets plus deferred outflows of resources of the District exceeded liabilities plus deferred inflows of resources at May 31, 2020 and 2019, respectively by \$2,370,199 and \$2,312,318.
- In fiscal year ended May 31, 2020, the District's total net position (governmental activities) increased by \$57,881
- As of the close of the current fiscal year, the District's governmental funds reported combined ending balances of \$800,341. Approximately 27% of the total amount, \$214,573 is available for spending at the District's discretion (unassigned fund balance).

Overview of the Financial Statements

This management discussion and analysis is intended to serve as an introduction to the District's basic financial statements. These basic financial statements comprise three components: 1) government-wide financial statements, 2) fund financial statements, and 3) notes to the financial statements. The government-wide financial statements provide both long-term and short-term information about the District as a whole. The fund financial statements focus the individual components of the District government, reporting the District's operations in more detail than the government-wide statements. Both presentations (government-wide and fund) allow the user to address relevant questions, broaden the basis of comparison and enhance the District's accountability. An additional part of the basic financial statements are the notes to the financial statements. The report also contains other required supplementary information in addition to the basic financial statements themselves.

Government-Wide Statement

The government-wide financial statements are designed to provide readers with a broad overview of the District's finances, in a manner similar to a private sector business. The statements provide both short-term and long-term information about District's financial position, which assists in assessing the District's economic position at the end of the fiscal year.

The government-wide financial statements include two statements:

Statement of Net Position - Presents all the government's position and liabilities along with any deferred inflows and/or outflows of resources, with the difference being reported as net position. The amount of net position is widely considered as a good measure of the District's financial health as increases and decreases in the District's net position serve as a useful indicator of whether the financial position is improving or deteriorating.

Management's Discussion and Analysis (MD&A)

Year Ended May 31, 2020

Government-Wide Statement (Continued)

Statement of Activities - Presents information showing how the government's net position changed during the most recent fiscal year. All changes in net position are reported as soon as the underlying event occurs, regardless of the timing of related cash flows. Thus, revenues and expenses are reported for some items that will not result in cash flows until future fiscal periods, i.e., uncollected taxes or earned but unused sick and vacation time.

Fund Financial Statements

Traditional users of government financial statements will find the fund financial statement presentation to be most familiar. A fund is a grouping of related accounts that is used to keep control over resources that have been allocated to specific projects or activities. The District uses fund accounting to ensure and demonstrate compliance with several finance-related legal requirements. All of the funds of the District are categorized as governmental funds.

All of the funds of the District can be divided into three categories as follows:

Governmental funds - are used to account for essentially the same functions reported as governmental activities in the government-wide financial statements. However, unlike the government-wide financial statements, government fund financial statements focus on near-term inflows and outflows of spendable resources, as well as on balances of spendable resources available at the end of the fiscal year. Such information may be useful in the evaluation of a government's near-term financing requirements.

Because the focus of governmental funds is narrower than that of the government-wide financial statements, it is useful to compare the information presented for *governmental funds* with similar information presented for *governmental activities* in the government-wide financial statements. By doing so, readers may better understand the long-term impact of the government's near-term financing decisions. Both the governmental fund balance sheet and the governmental fund statement of revenues, expenditures and changes in fund balances provide a reconciliation to facilitate the comparison between *governmental funds* and *governmental activities*.

Most of the basic services provided by the District are financed through governmental funds. These funds are reported using an accounting method called "modified accrual accounting", which measurers cash, and all other financial assets that can readily be converted to cash. Information is presented separately in the governmental fund balance sheet and in the governmental fund statement of revenues, expenditures and changes in fund balances for the general fund which is considered a major fund and data from all of the other governmental funds, which are considered non-major funds, are combined into a single aggregated presentation. Individual fund data for these nonmajor governmental funds is provided in the form of combining statements, which are not required but are supplementary information.

Notes to the Financial Statements

The notes provide additional information that is essential to a full understanding of the data provided in the government-wide and fund financial statements.

Management's Discussion and Analysis (MD&A)

Year Ended May 31, 2020

Government-Wide Financial Analysis

As noted earlier, net position may serve over time as a useful indicator of a government's financial position. In the case of the District, assets exceeded liabilities by \$2.37 million as of May 31, 2020 and \$2.31 million as of May 31, 2019. Key components of the District's activities are presented below. The following table reflects the condensed net position based on the statement of net position found in these financial statements.

Statement of Net Position May 31, 2020 and 2019

			Total
	Governmen	Percentage	
	2020	2019	Change
Assets			
Current assets	\$ 911,459	\$ 971,726	-6%
Capital assets	2,158,296	2,242,926	-4%
Total assets	3,069,755	3,214,652	-5%
Deferred Outflows of Resources			
None			0%
Total deferred outflows of resources			0%
Liabilities			
Current liabilities	157,319	215,313	-27%
Long-term liabilities	542,237	687,021	-21%
Total liabilities	699,556	902,334	-22%
Deferred Inflows of Resources			
Property tax			0%
Total deferred inflows of resources			0%
Net Position			
Net investment in capital assets	1,510,415	1,417,467	7%
Restricted	455,768	439,796	4%
Unrestricted	404,016	455,055	-11%
Total net position	\$ 2,370,199	\$ 2,312,318	3%

Management's Discussion and Analysis (MD&A)

Year Ended May 31, 2020

Government-Wide Financial Analysis (Continued)

A significant portion of the District's net position reflects its investment in capital position (e.g., land, construction in progress, buildings and improvements, machinery and equipment, radio and communication equipment and automobiles, etc.), less any related debt used to acquire those assets that is still outstanding. The District uses these capital assets to provide services to its residents; consequently, these assets are *not* available for future spending. Although the District's investment in its capital assets is reported net of related debt, it should be noted that the resources needed to repay this debt must be provided from other sources, since the capital assets themselves cannot be used to liquidate these liabilities.

The District's financial position is the product of several financial transactions including the net results of activities, the acquisition and payment of debt, the acquisition and disposal of capital assets, and the depreciation of capital assets.

An additional portion of the District's net position represents resources that are subject to external restrictions on how they may be used. At fiscal year ended May 31, 2020, restricted net position totaled \$455,768 with \$73,333 of this amount restricted for use on capital building improvements, \$128,897 for use on equipment replacement and \$179,990 restricted for use on vehicle replacement. The remaining restriction is for both the memorial fund in the amount of \$4,885 and the prevention fire fund in the amount of \$68,573.

The District was able to report positive balances in all three categories of net position for its governmental activities for the fiscal year 2020.

Statement of Changes in Net Position

The District's total net position increased by \$57,881 for the fiscal year ended May 31, 2020.

This summary of changes in net position is based on the Statement of Activities found in these financial statements.

Key elements of these increases / (decreases) are documented on the following page:

Management's Discussion and Analysis (MD&A)

Year Ended May 31, 2020

Statement of Activities For the Year Ending May 31, 2020 and 2019

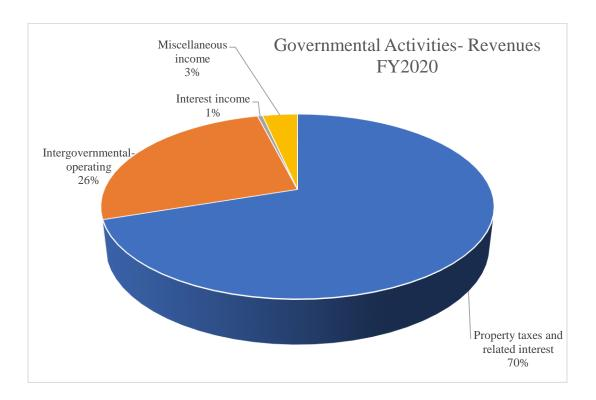
For the Tear End	Governmental Activities				Total Percentage
		2020 2019			Change
Program Revenues					
Fees, fines and charges for services	\$	339,846	\$	343,625	-1%
Operating grants and other revenues					0
Total program revenues		339,846		343,625	-1%
Program Expenses					
Public safety- fire protection		868,363		900,691	-4%
Recreation-community building		16,836		12,780	32%
Depreciation		180,640		181,608	-1%
Interest expense on bonds		32,421		39,563	-18%
Total expenses		1,098,260		1,134,642	-3%
Net (expense) revenue and					
changes in net position		(758,414)		(791,017)	-4%
General Revenues					
Property taxes and related revenue		806,987		808,592	0%
Investment income		5,682		4,531	25%
Miscellaneous income		3,093		4,828	-36%
Total program revenues		815,762		817,951	0%
Special Items					
Special item- sale of capital assets		533		30,950	0%
Total other financing sources (uses)		533		30,950	0%
Changes in net position		57,881		57,884	0%
Net position, beginning of year		2,312,318		2,254,434	3%
Net position, end of year	\$	2,370,199	\$	2,312,318	3%

Management's Discussion and Analysis (MD&A)

Year Ended May 31, 2020

Governmental Activities

Total governmental activities revenues for the District are comprised of property taxes and related revenues of \$807 thousand, \$303 thousand in intergovernmental revenues and \$45 thousand in miscellaneous and interest income.



General - The majority of general revenues are tax collections from the District's taxpayers. This amount represented 70% of the total revenues of \$1.1 million.

Program - Charges for services of \$303 thousand represents fees for other districts and \$14 thousand is generated from inspectional fees.

Operating contributions of \$8 thousand represent the District's receipt of the MVA funds, which relate to cost recovery relative to auto accident scenes.

Management's Discussion and Analysis (MD&A)

Year Ended May 31, 2020

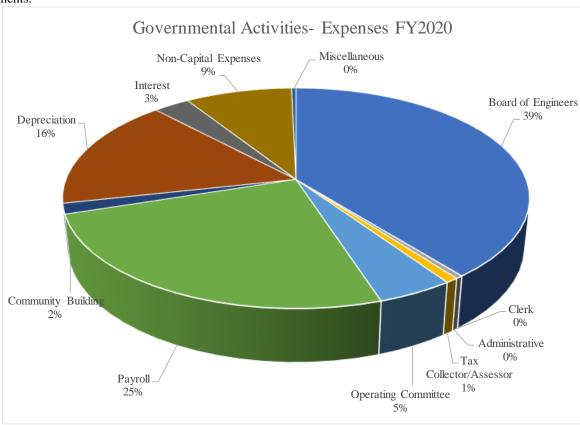
Governmental Activities (continued)

For fiscal year ended May 31, 2020, expenses for the governmental activities totaled \$1,098,260.

Public safety is the only function of the District. The following shows the portion of each expense item displayed on the statement of activities. The largest expense for the District was salaries, which is \$274,760 for year ended May 31, 2020.

Financial Analysis of the Government's Funds

As noted earlier, the District uses fund accounting to ensure and demonstrate compliance with finance-related legal requirements.



Governmental funds - The focus of the District's governmental funds is to provide information on the near-term inflows, outflows, and balances of *spendable* resources. Such information is useful in assessing the District's financing requirements.

Management's Discussion and Analysis (MD&A)

Year Ended May 31, 2019

Financial Analysis of the Government's Funds (Continued)

The District's governmental funds reported combined ending fund balances of \$800,341 for fiscal year ended May 31, 2020 and \$855,042 for fiscal year ended May 31, 2019.

During 2020, total governmental funds reported amounts of \$0 within the non-spendable fund balance category, \$0 within the restricted fund balance category, \$517,195 within the committed fund category, \$68,573 within the assigned fund balance category, and \$214,573 within the unassigned fund balance category. Please refer to the Note "Fund Balance Classification Details" for a detailed breakdown of the components within each category.

Discussion and Analysis of Significant Budget Variances

The Dunn's Corners Fire District submits its budget to the Committee after reviewing and revising its revenue and expenditure plan for final adoption before setting the tax rate. For detailed information regarding the District's budgetary comparison, please see the required supplementary information section of these financial statements.

During fiscal year 2020, the District received \$8 thousand more than it budged in revenue, primarily from the collections of property taxes and related revenues.

Capital Asset and Debt Administration

Capital Position

The District's investment in capital position for governmental activities as of May 31, 2020 amounts to \$2,158,296 net of accumulated depreciation. The investment in capital position includes land, buildings and improvements, vehicles, and automobiles. The decrease in overall investments in capital assets is as a result of depreciation exceeding current purchases. The following is a summary of capital position as of May 31, 2020:

Capital Assets, Net of Accumulated Depreciation

	Governmental Activities			Total Percentage	
		2020		2019	Change
Governmental Activities		_			
Land	\$	454,696	\$	454,696	0%
Buildings and improvements, net		959,435		956,834	0%
Automobiles, net		744,165		831,396	-10%
Total capital assets	\$	2,158,296	\$	2,242,926	-4%

Management's Discussion and Analysis (MD&A)


Year Ended May 31, 2020

Economic Factors and Impact on Future Periods

The Fire District is need of replacing SBCA which has reached the end of its regulated life. For three years the district has applied for grants to help offset the cost to no avail. Approximately \$180,000 will be used from the reserve toward this purchase during the 2020-2021 fiscal year. The Balance will either be covered by a lease purchase agreement or by a loan, whichever is more advantageous for taxpayers.

Contacting the District's Financial Management

This financial report is designed to provide our citizens, taxpayers, customers, investors, and creditors with a general overview of the District's finances and to show accountability for the money it receives. If you have questions about this report or need additional financial information, contact the District Office at Dunn's Corners Fire District, 1 Langworthy Road, Westerly, RI 02891.



Statement of Net Position

May 31, 2020

	Governmental Activities
Assets	
Current Assets	
Cash and cash equivalents	\$ 843,296
Property tax receivables	45,148
Accounts receivable (other)	1,000
Inventory	1,690
Prepaid expense	20,325
Total current assets	911,459
Capital Assets	
Land	454,696
Buildings and improvements	1,623,782
Vehicles	2,010,722
Less: accumulated depreciation	(1,930,904)
Total capital assets	2,158,296
Total assets	3,069,755
Deferred Outflows of Resources	
None	
Total deferred outflows of resources	\$ -

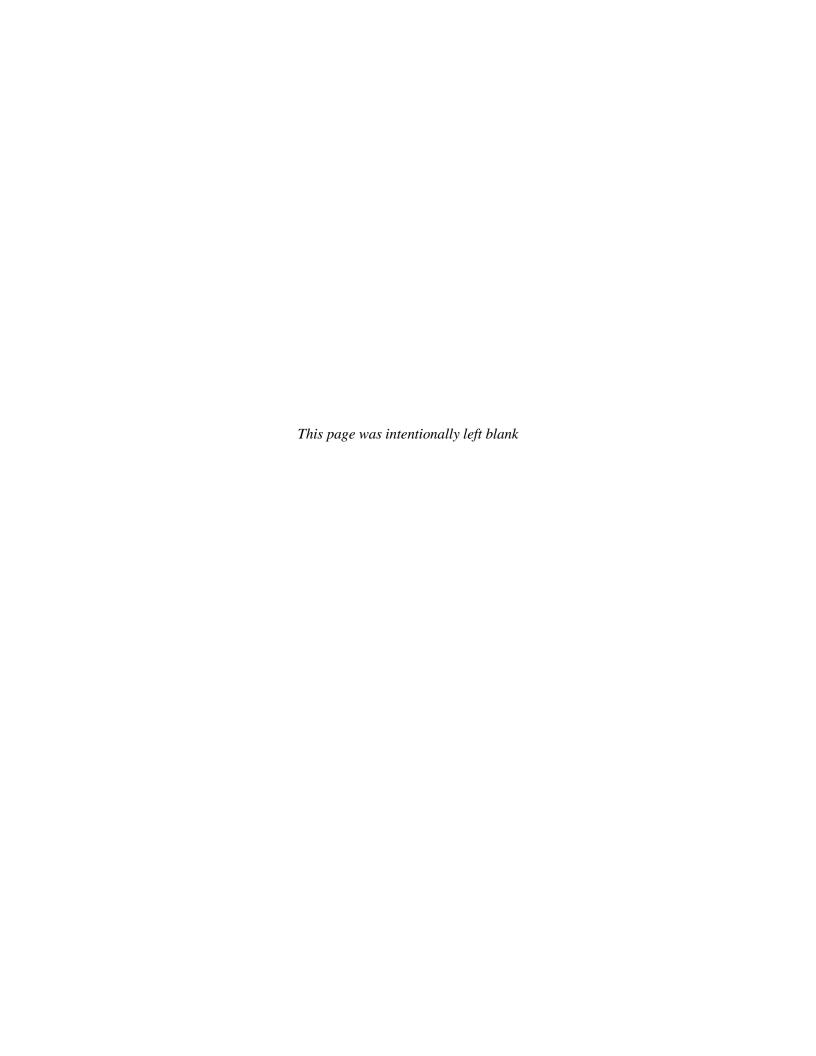
Statement of Net Position

May 31, 2020

Liabilities	Governmental Activities	
Current liabilities Accounts payable Accrued expenses Notes Payable	\$ 13,176 38,499 105,644	
Total current liabilities Long-term liabilities Notes payable, due in more than one year	157,319 542,237	
Total long-term liabilities Total liabilities	542,237 699,556	
Deferred Inflows of Resources		
Property Tax Total deferred inflows of resources	<u>-</u>	
Net Position		
Net investment in capital assets Restricted for:	1,510,415	
Specific purposes - prevention fire Specific purposes - memorial Building and improvements Equipment replacement	68,573 4,885 73,333 128,987	
Vehicles replacement Unrestricted	179,990 404,016	
Total net position	\$ 2,370,199	

Statement of Activities

				Program	n Revenues		Rev	(Expenses) venue and in Net Position
Functions / Programs	Expenses		Charges for Capital Gran Services and Contribution			Gov	vernmental Activities	
Governmental Activities								
Public safety - fire protection	\$	868,363	\$	330,070	\$	-	\$	538,293
Recreation - community building		16,836		9,776		-		7,060
Interest on long-term debt		32,421		-		-		32,421
Depreciation		180,640						180,640
	\$	1,098,260	\$	339,846	\$		\$	758,414
			Gener	al Revenues				
			Prop	erty taxes and	d related rev	enue	\$	806,987
				rest income				5,682
			Misc	cellaneous inco	ome			3,093
			Total	general revenu	ies			815,762
			Specia	al Items				
			_	on sale of as	sets			533
			Total	special items				533
			Chang	ge in net positi	on			57,881
			Net po	osition, beginn	ing of year			2,312,318
			Net po	osition, end of	year		\$	2,370,199



Balance Sheet-Governmental Funds

May 31, 2020

	Major Fund General Fund	Non-Major Funds	Total Governmental Funds
Assets			
Cash and cash equivalents	\$ 843,296	\$ -	\$ 843,296
Property tax receivables	45,148	-	45,148
Account receivable (other)	1,000	-	1,000
Due from other funds		455,768	455,768
Total assets	889,444	455,768	1,345,212
Deferred Outflows of Resources None			
Total deferred outflows of resources			
Total assets and deferred outflows of resources	889,444	455,768	1,345,212
Liabilities			
Accounts payable	13,176	-	13,176
Accrued expenses	30,779	-	30,779
Due to other funds	455,768		455,768
Total liabilities	499,723		499,723
Deferred Inflows of Resources			
Deferred property tax revenue	45,148		45,148
Total deferred inflows of resources	45,148		45,148
Fund Balance Nonspendable	<u>-</u>		_
Restricted	-	-	-
Committed	130,000	387,195	517,195
Assigned	-	68,573	68,573
Unassigned	214,573		214,573
Total fund balance	344,573	455,768	800,341
Total liabilities, deferred inflows of			
resources and fund balance	\$ 889,444	\$ 455,768	\$ 1,345,212

Reconciliation of the Governmental Fund Balance Sheet Total Fund Balances to the Statement of Net Position

May 31, 2020

Total governmental fund balance	\$	800,341
Amounts reported for the activities in the Statement of Net Position are different because		
Other long-term assets and deferred outflows are not available to pay for current period expenditures and, therefore, are unavailable in the funds:		
Inventory Prepaid expenses		1,690 20,325
Capital assets used are not financial resources and, therefore, are not reported in the funds:		
Beginning net capital assets	2	2,242,926
Current year capital asset additions		108,977
Current year capital asset dispositions		(12,967)
Depreciation expense		(180,640)
Other long-term assets and deferred outflows are not available to pay for current period expenditures and, therefore, are unavailable in the funds:		
Deferred revenue - real and personal property taxes		45,148
Other long-term liabilities and deferred inflows, including bonds payable, are not due and payable in the current period and, therefore, are not reported in the funds:		
Bonds and notes payable		(647,881)
Interest accrued on long-term debt		(7,720)
Net position of governmental activities	\$2	2,370,199

Statement of Revenues, Expenditures and Changes in Fund Balance- Governmental Funds

For the Year Ended May 31, 2020

	Major Fund		Total	
	General	Non-Major	Governmental	
	Fund	Funds	Funds	
Revenues				
Property taxes and related interest	\$ 790,250	\$ -	\$ 790,250	
Intergovernmental - operating	303,236	φ -	303,236	
Interest income	5,682	_	5,682	
Miscellaneous income	32,258	7,445	39,703	
Total revenues	1,131,426	7,445	1,138,871	
Expenditures				
Public safety - fire protection	766,125	138,102	904,227	
Recreation - community building	16,836	-	16,836	
Capital outlay	73,786	-	73,786	
Debt service:				
Note principal	178,582	-	178,582	
Note interest	34,642		34,642	
Total expenditures	1,069,971	138,102	1,208,073	
Excess (deficiency) of revenues				
over expenditures	61,455	(130,657)	(69,202)	
Other Financing Sources (uses)				
Gain on sale of capital assets	-	13,500	13,500	
Proceeds from new notes	1,000	-	1,000	
Transfers in	-	130,000	130,000	
Transfers out	(130,000)		(130,000)	
Total other financing sources (uses)	(129,000)	143,500	14,500	
Excess (deficiency) of revenues and other sources over expenditures				
and other uses	(67,545)	12,843	(54,702)	
Fund balance, June 1, 2019	412,117	442,925	855,042	
Fund Balance, May 31, 2020	\$ 344,573	\$ 455,768	\$ 800,341	

Reconciliation of the Statement of Revenues, Expenditures and Changes in Fund Balances of Governmental Funds to the Statement of Activities

For the Year Ended May 31, 2020

Net change in fund balance	\$ (54,702)
Amounts reported for the governmental activities in the statement of activities are different because:	
Governmental funds report capital outlays as expenditures. However, in the Statement of Activities the cost of those assets in allocated over their estimated useful lives and reported as depreciation expense. This is the amount by which capital outlays exceeded depreciation in the current period.	
Capital Outlay, net Depreciation	96,010 (180,640)
Revenues in the Statement of Activities that do not provide current financial resources are not reported as revenues in the funds.	16,737
The issuance long-term debt (e.g. bonds and installment purchases) provide current financial resources to governmental funds, while the repayment of the principal of long-term debt consumes the current financial resources of governmental funds. Neither transaction has any effect on the net position in the government-wide statements	177,582
Some expenses reported in the Statement of Activities do not require the use of current financial resources and, therefore, and not reported as expenditures in the governmental funds.	
Insurance	673
Inventory Interest accrued on long-term debt	2,221

Net change in governmental activities

\$ 57,881

Notes to the Financial Statements

May 31, 2020

NOTE 1 - SUMMARY OF SIGNIFICANT ACCOUNTING POLICIES

The Dunn's Corners Fire District (the District) operates under the direction of an Operating Committee and provides fire protection services to the residents of designated areas of Westerly and Charlestown, Rhode Island. The District also provides fire protection services to other local fire districts under individual contracts.

The District's financial statements are prepared in accordance with generally accepted accounting principles (GAAP). The Governmental Accounting Standards Board (GASB) is responsible for establishing GAAP for state and local governments through its pronouncements (Statements and Interpretations). The more significant accounting policies established in GAAP and used by the District are discussed below.

Reporting Entity

The reporting entity consists of a) the primary government, b) organizations for which the primary government is financially accountable, and c) other organizations for which the nature of significance of their relationship with the primary government are such that exclusion would cause the reporting entity's financial statements to be incomplete or misleading as set forth by GASB. In evaluating how to define the reporting entity for financial statement reporting purposes, management has considered all potential component units. The decision to include a potential component unit in this reporting entity was made by applying the criteria set forth by GASB, including legal standing, fiscal dependency and financial accountability. The criterion has been considered and there are no agencies or entities which should be presented with this government.

Basic Financial Statements – Government-Wide Statements

The District's basic financial statements include both government-wide (reporting the District as a whole) and fund financial statements (reporting the District's major funds). Both the government- wide and fund financial statements categorize primary activities as governmental.

In the government-wide statement of net position, the governmental activities columns (a) are presented on a consolidated basis by column, and (b) are reported on a full accrual, economic resource basis, which recognizes all long-term assets and receivables as well as long-term debt and obligations. The District's net position is reported in two parts – invested in capital assets, net of related debt and unrestricted net position.

The government-wide statement of activities reports both the gross and net cost of the District's primary function of fire protection. This function is also supported by general government revenues (property taxes, interest, and miscellaneous income). The statement of activities reduces gross expenses (including depreciation) by related program revenues, operating, and capital grants. Program revenues must be directly associated with the function. The net costs of fire protection are normally covered by general revenue (property taxes, interest, and miscellaneous income). The District does not allocate indirect costs.

Notes to the Financial Statements

May 31, 2020

NOTE 1 - SUMMARY OF SIGNIFICANT ACCOUNTING POLICIES (continued)

Basic Financial Statements – Government-Wide Statements (continued)

This government-wide focus is more on the sustainability of the District as an entity and the change in the District's net position resulting from the current year's activities. When both restricted and unrestricted resources are available for use, it is the District's policy to use restricted resources first, then unrestricted resources as they are needed.

Basic Financial Statements – Fund Financial Statements

The financial transactions of the District are reported in individual funds in the fund financial statements. Each fund is accounted for by providing a separate set of self-balancing accounts that comprises its assets, deferred outflows of resources, liabilities, deferred inflows of resources, reserves, fund equity, revenues, and expenditures. The various funds are reported by generic classification within the financial statements. The following fund types are used by the District:

Governmental Funds:

The focus of the governmental funds' measurement (in the fund statements) is upon determination of financial position and changes in financial position (sources, uses, and balances of financial resources) rather than upon net income. The following is a description of the governmental funds of the District:

General Fund: This fund is the general operating fund of the District. It is used to account for all financial resources except those required to be accounted for in another fund. The General Fund is considered a major fund.

Special Revenue Funds: These funds are used to account for the proceeds of specific revenue sources that are legally restricted, committed, or assigned for specified purposes. The District currently maintains two special revenue funds, the Prevention Fund, which is used to account for inspection fee income which is used to pay for training activities and supplies, and the Memorial Fund which is to be used for future commemoration ceremonies of current and past members of the Dunn's Corners Fire Department. These funds are considered non-major funds for the year ended May 31, 2020.

Capital Project Funds: These funds are used to account for the acquisition or construction of capital assets. The District currently maintains three capital project funds: Truck Fund, Equipment Fund, and Building Fund. These funds are considered non-major funds for the year ended May 31, 2020.

When an expenditure is incurred for a purpose for which amounts in any unrestricted fund balance category could be used, committed fund balances are considered to have been spent first, followed by assigned fund balances and unassigned fund balances.

Notes to the Financial Statements

May 31, 2020

NOTE 1 - SUMMARY OF SIGNIFICANT ACCOUNTING POLICIES (continued)

Basic Financial Statements – Fund Financial Statements (continued)

Basis of Accounting:

Basis of accounting refers to the point at which revenues or expenditures/expenses are recognized in the accounts and reported in the financial statements. It relates to the timing of the measurements made regardless of the measurement focus applied.

Accrual: Governmental activities in the government-wide financial statements are presented on the accrual basis of accounting. Revenues are recognized when earned and expenses are recognized when incurred. The governmental activities in the government-wide financial statements are presented on the accrual basis of accounting. Revenues are recognized when earned and expenses are recognized when incurred. Under this basis of accounting and measurement focus, the District applies (a) all GASB pronouncements and (b) FASB statements and interpretations, APB Opinions, and Accounts Research Bulletins issued on or before November 30, 1989 except those that conflict with a GASB pronouncements.

Modified Accrual: The governmental funds financial statements are presented on the modified accrual basis of accounting. Under the modified accrual basis of accounting, revenues are recorded when susceptible to accrual; i.e. both measurable and available. "Available" means collectible within the current period or within sixty (60) days after year-end. Expenditures are generally recognized under the modified accrual basis of accounting when the related liability is incurred. The exception to this general rule is that principal and interest on general obligation long-term debt, if any, is recognized when due. The District uses the purchase method with regard to its expenditures for insurance premiums and inventory.

Allowance for Doubtful Accounts:

Based upon prior experience, management has not established an allowance for doubtful accounts for its delinquent property taxes or other receivables in its General Fund.

Inventory:

Inventory consists of radio boxes purchased by the District for resale at cost to local establishments. These are carried at historical cost.

The governmental activities in the government-wide financial statements are presented on the accrual basis of accounting. Revenues are recognized when earned and expenses are recognized when incurred. Under this basis of accounting and measurement focus, the District applies (a) all GASB pronouncements and (b) FASB statements and interpretations, APB Opinions, and Accounts Research Bulletins issued on or before November 30, 1989 except those that conflict with a GASB pronouncements.

Notes to the Financial Statements

May 31, 2020

NOTE 1 - SUMMARY OF SIGNIFICANT ACCOUNTING POLICIES (continued)

Capital Assets:

Capital assets purchased or acquired with an original cost of \$10,000 or more are reported at historical cost or estimated historical cost. Additions, improvements, and other capital outlays that significantly extend the useful life of an asset are capitalized. Other costs incurred for repairs and maintenance are expensed as incurred.

Depreciation on all assets is provided on the straight-line basis over estimated useful lives ranging from five (5) to forty (40) years.

GASB Statement No. 34 requires the District to report and depreciate new infrastructure assets. Infrastructure assets include roads, bridges, underground pipe (other than related to utilities), traffic signals, etc.

Deferred Outflows/Inflows of Resources:

In addition to assets, the statement of net position and the governmental fund balance sheet will sometimes report a separate section for deferred outflows of resources. This separate financial statement element, *Deferred Outflows of Resources*, represents the consumption of net position or fund balance that applies to a future period and so it will not be recognized as an expense or expenditure until then. For the year ended May 31, 2020, the District had no items that met the criterion for this category. In addition to liabilities, the statement of net position and the governmental fund balance sheet will sometimes report a separate section for deferred inflows of resources. This separate financial statement element, *Deferred Inflows of Resources*, represents an acquisition of net position or fund balance that applies to a future period and so it will not be recognized as revenue until then. For the year ended May 31, 2020, the District had receivables in connection with property taxes, related interest and penalties which were considered unavailable for revenue recognition and were therefore presented as deferred inflows of resources. These are discussed further in *Note 5*.

Unearned Revenues:

Unearned revenues arise as liabilities in the government-wide and fund financial statements when assets are recognized before the related revenue recognition criteria have been satisfied. In the District, this consists of grants received before the eligibility and performance requirements have been met. As of May 31, 2020, the District did not have any unearned revenues.

Budgets:

The District is required by state law to adopt an annual budget. The budget is presented on the modified accrual basis of accounting.

The budget is developed by the District's Operating Committee and then presented to eligible voters for approval at the Annual Meeting held each July. The District's tax levy is also approved by the eligible voters at the Annual Meeting. There were no appropriations made during the 2019-2020 fiscal year.

Notes to the Financial Statements

May 31, 2020

NOTE 1 - SUMMARY OF SIGNIFICANT ACCOUNTING POLICIES (continued)

Use of Estimates:

The preparation of financial statements in conformity with generally accepted accounting principles requires management to make estimates and assumptions that affect certain reported amounts and disclosures. Accordingly, actual results could differ from those estimates.

Cash Equivalents:

The District defines cash equivalents as liquid investments with an original maturity of three months or less. The District had cash equivalents of \$345,578 at May 31, 2020 which consisted of short-term certificate of deposits.

Fund Equity and Net Position:

In the government-wide financial statements, net position is classified in the following categories:

Net Investments in Capital Assets – This category groups all capital assets into one component of net position. Accumulated depreciation and the outstanding balances of debt that are attributable to the acquisition, construction, or improvement of these assets reduce this category.

Restricted Net Position – This category represents constraints placed on net position use which are either:

- a) externally imposed by creditors, grantors, contributors, or laws or regulations of other governments, or
- b) imposed by law through constitutional provisions or enabling legislation.

Unrestricted Net Position – This category represents the net position of the District, which is not restricted for any project or other purpose.

In the fund financial statements, fund balances of governmental funds are composed of five classifications designed to disclose the hierarchy of constraints placed on how fund balance can be spent:

- Non-spendable Fund Balance This classification includes amounts that cannot be spent because they are either (a) not in spendable form or (b) legally or contractually required to be maintained intact
- Restricted Fund Balance This classification includes amounts that are restricted to specific purposes externally imposed by creditors or imposed by law.
- Committed Fund Balance This represents the portion of fund balance that can only be used for specific purposes imposed by the District's highest level of decision-making authority (the Operating Committee) and presented to the District's voters for approval. In the District's Capital Project Funds, these are monies earmarked by the Operating Committee awaiting approval for specific projects by the District's voters.
- Assigned Fund Balance This classification includes amounts that are intended for a particular purpose but are neither restricted nor committed. In the District's Prevention Fund (a Special Revenue Fund), these monies are earmarked and approved by the Fire Chief. In the General Fund, these monies represent fund balance set aside to balance the subsequent year's budget.
- Unassigned Fund Balance This represents amounts that are available for any purpose.

Notes to the Financial Statements

May 31, 2020

NOTE 1 - SUMMARY OF SIGNIFICANT ACCOUNTING POLICIES (continued)

Application of Accounting Standards:

For the year ending May 31, 2020, the District implemented the following pronouncements issued by the GASB include:

GASB Statement No. 88, Certain Disclosures Related to Debt, including Direct Borrowings and Direct Placements

NOTE 2 - CASH AND CASH EQUIVALENTS AND INVESTMENTS

Deposits and Investments - The District has no formal policy for deposits (cash and certificates of deposit treated as cash equivalents) and investments or a custodial credit risk policy and related credit risk policy for debt securities. However, as a practice, the District follows Rhode Island State Statutes which allows for the deposit of funds into savings accounts or certificates of deposit of commercial or savings banks or trust companies, or in obligations of the United States or its agencies, or in any other short term investment, as would be made by prudent persons of discretion and intelligence.

Interest Rate Risk_- The District does not have a formal investment policy that limits investment maturities as a means of managing its exposure to fair value losses arising from interest rate increases. Generally, the District does not invest in any long-term investment obligations.

Concentration of Credit Risk_— At May 31, 2020, the carrying amount of the District's deposits with financial institutions (including cash and certificates of deposit) was \$903,567 and the bank balance was \$960,461 of which \$460,461 was covered by federal depository insurance and \$443,106 was collateralized by debt securities held by the financial institution.

NOTE 3 - PROPERTY TAXES

The District's property tax is levied and due between September 1St and September 30th, based on the assessed value listed as of December 31St of the previous year. Property taxes that have been levied and are due on or before year-end are recognized as revenue on the fund financial statements if they have been collected within sixty days after year-end. Property taxes receivable represents delinquent and uncollected taxes from the prior and current levies. Delinquent taxes accrue interest at 12% per annum. Property taxes receivable not collected within sixty days after year-end are reflected as deferred inflows of resources – revenues unavailable. An allowance has not been established for uncollectible taxes based on historical collection experience and because Rhode Island State Statutes provide for an immediate three-year lien on property related to delinquent taxes.

Notes to the Financial Statements

May 31, 2020

NOTE 4 - RISK MANAGEMENT AND LITIGATION

The District is exposed to various risks of losses related to torts; theft of, damage to, and destruction of assets; errors and omissions; injuries to employees; and natural disasters. The District has obtained coverage from commercial insurance companies and has effectively managed risk through various employee education and prevention programs. There have been no significant reductions in insurance coverage and settlements have not exceeded insurance coverage for each of the past three fiscal years. All risk management activities are accounted for in the general fund. Expenditures and claims are recognized when it is probable that a loss has occurred, and the amount of the loss can be reasonably estimated. In determining claims, events that might create claims, but for which none have been reported, are considered. There were no claims outstanding at May 31, 2020.

NOTE 5 - RECEIVABLES

At May 31, 2020, receivables consisted of the following:

	Fund Financial Statements General Fund		Sta	Government-Wide Statements Governmental			
			Governmenta Activities				
Property taxes Fire prevention contracts	\$	45,148 1,000	\$	45,148 1,000			
Total receivables	\$	46,148	\$	46,148			

Governmental funds report *deferred inflows of resources* in connection with receivables that are not considered to be available to liquidate liabilities of the current period.

At May 31, 2020, the District's deferred inflows of resources consisted of the following:

		d Financial atements		vernment-Wide Statements
	General Fund		G	overnmental Activities
Deferred Property Tax Revenues	\$	45,148	\$	<u>-</u>

Notes to the Financial Statements

May 31, 2020

NOTE 6 - INTERFUND BALANCES AND TRANSFERS

Interfund balances between governmental funds arise when receipts or disbursements are processed through one fund's cash accounts on behalf of another fund or from temporary advances of receipts. All balances are expected to be repaid within one year. The interfund activity presented below is for the fund statement level only. These balances include both due from/to other funds and intra-equity receivables and payables. As of May 31, 2020, the District's interfund balances were as follows:

	Other Financing Sources		Othe	r Financing Uses	Due to/Due from NET	
Major Governmental Funds						
General Fund	\$	-	\$	130,000	\$	(455,768)
Non-Major Governmental Funds						
Prevention		-		-		68,573
Memorial		-		-		4,885
Truck		40,000		-		179,990
Equipment		60,000		-		128,987
Building	-	30,000	-	-	-	73,333
Totals	\$	130,000	\$	130,000	\$	

Transfers represent nonreciprocal transactions between funds. Transfers between governmental funds are netted as part of the reconciliation to the government-wide financial statements.

Notes to the Financial Statements

May 31, 2020

NOTE 7 - CAPITAL ASSETS – GOVERNMENTAL ACTIVITIES

Changes in capital assets of governmental activities are as follows:

	Beginning Balance	Increases	Decreases	Ending Balance
Governmental Activities				
Capital assets not being depreciated Land	\$ 454,696	\$	\$	\$ 454,696
Total capital assets not being depreciated	454,696			454,696
Capital assets, being depreciated Building and improvements Automobiles and other vehicles	1,565,908 1,979,791	57,873 51,105	20,174	1,623,781 2,010,722
Total capital assets, being depreciated	3,545,699	108,978	20,174	3,634,503
Accumulated depreciation Building and improvements Automobiles and other vehicles	609,074 1,148,395	55,273 125,368	7,206	664,347
Total accumulated depreciation Total capital assets, being depreciated, net	1,757,469	(71,663)	7,206 12,968	1,703,599
Net capital assets	\$2,242,926	\$ (71,663)	\$ 12,968	\$2,158,296
For the year ended May 31, 2020, depreciat	ion was charged	to the following	functions as foll	ows:
Public safety	180,641			
Total depreciation expense	\$ 180,641			

Notes to the Financial Statements

May 31, 2020

NOTE 8 - NONCURRENT LIABILTIES – GOVERNMENTAL ACTIVITIES

Long-term debt of the governmental activities for the year ended May 31, 2019 consist of the following:

Description of Obligation Note payable dated 11/13/08, payable fifteen (15) years at \$56,667 per year plus interest at a variable rate equal to 80% of the New York Prime	Beginning Balance	Additions	Repayments	Ending Balance	Interest Paid
Rate (3.25% per annum at May 31, 2020). Original indebtness was \$850,000 for the purchase of a ladder truck. <i>Direct Borrowing</i>	\$ 283,330	\$ -	\$ 56,664	\$226,666	\$ 10,017
Note payable dated 12/07/04, payable twenty-five (25) years at \$35,000 per year plus interest at 4.25% per annum. Original indebtedness was \$875,000 for the renovation of fire station # 2. <i>Direct Borrowing</i>	69,997	-	69,997	-	2,144
Note payable dated 12/07/14, payable fifiteen (15) years with monthly payments of principal and interest at the Wall Street Journal prime rate minus one-half (.50%) percent (2.75% at May 31,2020) Original indebtedness was \$520,000 for the purchase of engine # 4. The note is secured by engine # 4. <i>Direct Borrowing</i>	385,513	-	28,993	356,520	18,072
Note payable dated 08/23/16, payable five (5) years with monthly payments of principal and interest of \$1,168.82 at 3.00% per annum. Original indebtness was \$65,000 for the purchase of the GMC Yukon. The note is secured by the GMC Yukon and a certificate of deposit. <i>Direct</i>	31,565	-	13,257	18,308	768
Note payable dated 08/4/2018, payable ten (10) years with monthly payments of principal and interest of \$343.33 at 3.00% per annum. Original indebtness was \$40,000 to refinance a portion of the fire station at a lower interest rate. <i>Direct Borrowing</i>	36,054	0	9,667	26,387	968
Note payable dated 8/4/2018, payable five (5) years with yearly payments of interest of \$427 at 3.00% per annum. Original indebtness was \$19,000 to refinance a portion of the fire station at a lower interest rate. <i>Direct Placement</i>	19,000	1,000		20,000	450
Total long-term debt	\$ 825,459	\$ 1,000	\$ 178,578	\$647,881	\$ 32,421
		Due within one year Due in more than one year		105,644 542,237 \$647,881	·

Notes to the Financial Statements

May 31, 2020

NOTE 8 - NONCURRENT LIABILTIES - GOVERNMENTAL ACTIVITIES (Continued)

The District has pledged its full faith and credit as collateral for its indebtedness. The notes will be paid through the General Fund from taxes levied on taxable property in the District. Interest paid by the District for the year ended May 31, 2020 was \$32,421.

NOTE 8 - NONCURRENT LIABILTIES - GOVERNMENTAL ACTIVITIES (Continued)

The schedule of debt maturity (principal and interest) is as follows:

		lder Truck 850,000		tation #2 875,000		Engine #4 520,000		IC Yucon 65,000	
	Ψ,	Note	Ψ.	Note	4	Note	Ψ.	Note	Total
Principal Maturities									
May 31,									
2021		56,667		4,000		31,315		13,662	105,644
2022		56,667		4,000		32,128		4,646	97,441
2023		56,667		4,000		33,520		-	94,187
2024		56,662		4,000		32,703		-	93,365
Thereafter		-		30,390		226,854		-	257,244
Total	\$	226,663	\$	46,390	\$	356,520	\$	18,308	\$ 647,881
Due within one year	\$	56,667	\$	4,000	\$	31,315	\$	13,662	\$ 105,644
Due in more than one year		169,996		42,390		325,205		4,646	542,237
Total	\$	226,663	\$	46,390	\$	356,520	\$	18,308	\$ 647,881
Interest Maturities									
May 31,									
2021	_	5,893		690		14,517		363	21,463
2022		4,419		690		13,182		30	18,321
2023		2,947		690		11,790		-	15,427
2024		1,478		120		10,934		-	12,532
Thereafter		-		480		43,132		_	43,612
Total	\$	14,737	\$	2,670	\$	93,555	\$	393	\$ 111,355
Due within one year	\$	5,893	\$	690	\$	14,517	\$	363	\$ 21,463
Due in more than one year		8,844		1,980		79,038		30	 89,892
Total	\$	14,737	\$	2,670	\$	93,555	\$	393	\$ 111,355

Notes to the Financial Statements

May 31, 2020

NOTE 9 - COMMITTED AND ASSIGNED FUND BALANCE

At May 31, 2020, committed and assigned fund balances on the fund financial statements consisted of the following:

Purpose	_Amount_	Authority
Committed		
Acquisition of District vehicles	\$179,990	Operating Committee
Acquisition of firefighting equipment and apparatus	128,988	Operating Committee
Acquisition and improvement of District real property	73,333	Operating Committee
Future commemoration services	4,885	Operating Committee
	\$387,196	
Assigned		
Fire prevention	68,573	Fire Chief
	\$ 68,573	

NOTE 10- PENSION PLAN

The District sponsors and administers a defined contribution profit sharing retirement plan under Section 401(k) of the Internal Revenue Code. At its sole discretion, the District may make matching and profit-sharing contributions to eligible employees' accounts. As of May 31, 2020, the District's plan provided matching contributions of up to 7% of gross pay for employees who have worked 1,000 hours and are at least 21 years of age. Total District contributions to the plan for the year ended May 31, 2020 were \$11,657. As of May 31, 2020, there was three (3) participants in the plan.

NOTE 11- FIRE PROTECTION CONTRACTS

For the year ended May 31, 2020, the District had contracts with four (4) other area fire districts to provide fire protection services for an annual fee. The contracts, which range from four and one- half (4 ½) to five (5) years, have fees which are based on each participating districts' property tax assessment, the District's own applicable mill rate, and other factors. For the year ended May 31, 2020, fees earned under these contracts totaled \$303,236.

Notes to the Financial Statements

May 31, 2020

NOTE 12- EXPENDITURES IN EXCESS OF APPROPRIATIONS

For the year ended May 31, 2020, the following expenditures were in excess of their budgeted appropriations by the following amounts:

Operating		
Information services	\$	571
Miscellaneous		130
Tax collector/assessor		
Tax sale redempt		1,265
Operating Committee		
401(k) admin fee		269
District tax contributions (all)		5,228
DCFD community building		
Repairs/minor upgrades		6,342
Accomodation Expenses		100
Miscellaneous MVA billing		499
Miscellaneous Fire watches		3,441
Salary		
Fire chief - salary and benefits		2,344
Administrative assistant - salary		790
Fire fighter/facilites manager - salary and benefits		147
Board of Engineeers		
Radios and pagers		273
Replacement equipment		2,994
Maintenance - radios/alarm system		224
Supplies - truck fuel		849
General maintenance and supplies		3,223
Capital		
Principal - station 2	3	34,997
Principal - engine 4		994
Interest - engine 4		3,272
Principal - GMC Yukon		457
Principal - station 2 wccu		9,667
Interest - station 2 wccu		968
	\$	79,044

Notes to the Financial Statements

May 31, 2020

NOTE 13- PRONOUNCEMENTS ISSUED, NOT YET EFFECTIVE

The Governmental Accounting Standards Board (GASB) has issued several pronouncements prior to May 31, 2020 that have effective dates that may impact future financial presentations.

Management has not currently determined what, if any, impact implementation of the following statements may have on the financial statements:

- GASB Statement 83, Certain Asset Retirement Obligations. This statement establishes criteria for determining the timing and pattern of recognition of a liability and a corresponding deferred outflow of resources for Asset Retirement Obligations (ARO). The provisions of this statement are effective for reporting periods beginning after June 15, 2019 (the District's year ending May 31, 2020). The District is in the process of evaluating this statement and does not expect an impact to the financial reporting framework in Fiscal Year 2021.
- GASB Statement 84, Fiduciary Activities. The purpose of the statement is to improve guidance regarding the identification of fiduciary activities for accounting and financial reporting purposes. The provisions of this statement are effective for reporting periods beginning after December 15, 2019 (the District's year ending May 31, 2020). The District is in the process of evaluating this statement and does not expect an impact to the financial reporting framework in Fiscal Year 2021.
- GASB Statement 87, Leases. The statement establishes a single model for lease accounting based on the foundational principle that leases are financings of the right to use an underlying asset. The provisions of this statement are effective for reporting periods beginning after June 15, 2021 (the District's year ending May 31, 2021). The District is in the process of evaluating this statement and does not expect an impact to the financial reporting framework in Fiscal Year 2022.
- GASB Statement 89, Accounting for Interest Cost Incurred before the End of a Construction Period. This statement enhances the relevance and comparability of information about capital assets and the cost of borrowing for a reporting period and simplifies accounting for interest costs incurred before the end of a construction period. The requirements of this statement are effective for periods beginning after December 15, 2020 (the District's year ending May 31, 2021). The District is in the process of evaluating this statement and does not expect an impact to the financial reporting framework in Fiscal Year 2021.
- GASB Statement 90, Majority Equity Interests and amendment of GASB Statements No. 14 and 61. This statement improves the consistency and comparability of reporting a government's majority equity interest in a legally separate organization and to improve the relevance of financial statement information for certain component units. The requirement of this statement is effective for periods beginning after December 15, 2019 (the District's year ending May 31, 2021). The District is in the process of evaluating this statement and does not expect an impact to the financial reporting framework in Fiscal Year 2021.

Notes to the Financial Statements

May 31, 2020

NOTE 14- SUBSEQUENT EVENTS

For the purposes of determining the effects of subsequent events on these financial statements, management has evaluated events which have occurred after May 31, 2020 and through October 19, 2020, the date on which the financial statements were available to be issued. The following represents these subsequent events:

There were no subsequent events to be disclosed.

However, close to year end, Chief Chris DeGrave resigned and Mr. Keith Kenyon is now serving as interim chief. Mr. Jim Babola was promoted to interim deputy chief.

Required Supplemental Information

Statement of Revenues and Expenditures – Budget to Actual (Budgetary Basis – General Fund)

	ORIGINAL BUDGET	BUDGET ADJUSTMENTS	FINAL BUDGET	ACTUAL	VARIANCE WITH FINAL BUDGET POSITIVE (NEGATIVE)
REVENUES					
Property taxes	\$ 801,962	\$ -	\$ 801,962	\$ 790,250	\$ (11,712)
Outside district fees	303,236	-	303,236	303,236	-
Commercial inspection fees	6,000	-	6,000	13,970	7,970
Community building	6,000	-	6,000	9,776	3,776
MVAs	6,000	-	6,000	8,033	2,033
Interest income	-	-	-	5,682	5,682
Other income				479	479
Total revenues	\$1,123,198	\$ -	\$1,123,198	\$1,131,426	\$ 8,228
EXPENDITURES					
Operating					
Clerk					
Advertising	\$ 1,200	\$ -	\$ 1,200	\$ 188	\$ 1,012
Administrative Assistant					
Office supplies	3,500	-	3,500	2,522	978
Information services	500	-	500	1,071	(571)
Stationary/postage	1,000	-	1,000	931	69
Miscellaneous	-	-	-	130	(130)
Tax collector/assessor					
Tax bills - Westerly/Charlestown	5,000	-	5,000	4,570	430
Operating supplies	200	-	200	· -	200
Computer services	200	-	200	36	164
Tax sale redempt	-	-	-	1,265	(1,265)
Professional education	60	-	60	60	-
Information services	2,500	-	2,500	2,358	142
Operating Committee					
Legal services	3,400	-	3,400	2,729	671
Audit services	11,500	-	11,500	9,800	1,700
Miscellaneous	5,000	-	5,000	392	4,608
Payroll fees	2,500	-	2,500	1,373	1,127
401(k) admin fee	2,000	-	2,000	2,269	(269)
Consultant fees (treasurer)	3,000	-	3,000	792	2,208
Special legal services	6,600	-	6,600	2,605	3,995
District tax contributions (all)	24,500	-	24,500	29,728	(5,228)

Required Supplemental Information

 $Statement\ of\ Revenues\ and\ Expenditures-Budget\ to\ Actual\ (Budgetary\ Basis-General\ Fund)$

	ORIGINAL BUDGET	BUDGET ADJUSTMENTS	FINAL BUDGET	ACTUAL	VARIANCE WITH FINAL BUDGET POSITIVE (NEGATIVE)
DCFD community building					
Fuel	3,000	-	3,000	993	2,007
Repairs/minor upgrades	9,500	-	9,500	15,842	(6,342)
Accomodation Expenses	-	-	-	100	(100)
Miscellaneous MVA billing	-	-	-	499	(499)
Miscellaneous Fire watches	-	-	-	3,441	(3,441)
Total operating	85,160		85,160	83,694	1,466
Salary					
Clerk	1,100	-	1,100	1,100	-
Treasurer	2,300	-	2,300	2,300	-
Bookeeper	3,220	-	3,220	3,175	45
Tax collector/assessor	6,000	-	6,000	5,727	273
Fire chief - salary and benefits	112,000	-	112,000	114,344	(2,344)
Administrative assistant - salary	38,022	-	38,022	38,812	(790)
Duty chiefs (3)	36,000	-	36,000	23,274	12,726
Fire fighter/facilites manager - salary and benefits	57,978	-	57,978	58,125	(147)
Leadership incentives	5,000	-	5,000	5,000	-
Moderator	1,100	-	1,100	1,100	-
Administrator support	9,500	-	9,500	9,303	197
Cleaning asst/maint	12,500		12,500	12,500	
Total salary	284,720		284,720	274,760	9,960
Board of Engineeers					
Personal protective equipment	26,500	-	26,500	15,412	11,088
Radios and pagers	6,500	-	6,500	6,773	(273)
Replacement equipment	22,000	-	22,000	24,994	(2,994)
Maintenance - engines/pumps	45,000	-	45,000	43,339	1,661
Maintenance - radios/alarm system	2,000	-	2,000	2,224	(224)
Hydrant rental	10,000	-	10,000	9,585	415
Supplies - truck fuel	10,000	-	10,000	10,849	(849)
Station #1 - fuel and electric	17,000	-	17,000	15,045	1,955
Station #2 - fuel and electric	12,500	-	12,500	10,974	1,526
Insurance	63,500	-	63,500	60,393	3,107
General maintenance and supplies	24,000	-	24,000	27,223	(3,223)
Telephone/cable service	8,500	-	8,500	7,952	548
Dispatch service	13,625	-	13,625	13,416	209
Southern league	1,000	-	1,000	1,000	-
Dunn's Corners Fire Department	13,000	-	13,000	13,000	-
Engineers' expenses	7,000	-	7,000	6,393	607
Information services	10,000	-	10,000	9,811	189

Required Supplemental Information

Statement of Revenues and Expenditures – Budget to Actual (Budgetary Basis – General Fund)

					VARIANCE
					WITH FINAL
					BUDGET
	ORIGINAL	BUDGET	FINAL		POSITIVE
	BUDGET	ADJUSTMENTS	BUDGET	ACTUAL	(NEGATIVE)
Fire marshal inspection expense	3,500	-	3,500	705	2,795
NFPA required testing	12,000	-	12,000	10,609	1,391
Wireless communication	5,000	-	5,000	3,595	1,405
Firefighter reimbursement program	90,200	-	90,200	89,892	308
Training	28,500	-	28,500	25,979	2,521
Firefighter health plan	9,000	-	9,000	8,732	268
EMS equipment	14,000	-	14,000	13,381	619
Bradford expenses	1		1	1_	
Total Board of Engineers	454,326		454,326	431,277	23,049
Capital					
Principal - tower 5	56,667	-	56,667	56,667	-
Interest - tower 5	12,500	-	12,500	10,017	2,483
Principal - station 2	35,000	-	35,000	69,997	(34,997)
Interest - station 2	6,000	-	6,000	2,144	3,856
Principal - engine 4	28,000	-	28,000	28,994	(994)
Interest - engine 4	14,800	-	14,800	13,525	1,275
Principal - GMC Yukon	12,800	-	12,800	13,257	(457)
Interest - GMC Yukon	1,400	-	1,400	768	632
Principal - station 2 wccu	-	-	-	9,667	(9,667)
Interest - station 2 wccu	-	-	-	968	(968)
Interest - FD loan	570		570	450	120
Total capital	167,737		167,737	206,454	(38,717)
Total expenditures	991,943		991,943	996,185	(4,242)
Excess (deficiency) of revenue over					
expenditures	131,255	-	131,255	135,241	3,986
OTHER FINANCING SOURCES (USES)					
Tranfers between funds	(130,000)	-	(130,000)	(130,000)	-
Proceeds from notes	-	-	-	1,000	1,000
Capital assets from fund balance	-	-	-	(73,786)	(73,786)
Total other financing sources	(130,000)	-	(130,000)	(202,786)	(72,786)
Excess (deficiency) of revenues and					
other financing sources over expenditures	\$ 1,255	\$ -	\$ 1,255	\$ (67,545)	\$ (68,800)

Required Supplemental Information

Notes to Statement of Revenues and Expenditures - Budget to Actual (Budgetary Basis - General Fund)

For the Year Ended May 31, 2020

Budgetary - GAAP Reporting Reconciliation

The accompanying Statement of Revenues and Expenditures – Budget and Actual (Budgetary Basis) – General Fund are presented on the budgetary basis to provide a meaningful comparison of actual results with the budget. The major difference between the budgetary basis and the Generally Accepted Accounting Principles ("GAAP") basis are that:

Revenues are recorded when received in cash (budgetary basis) as opposed to when susceptible to accrual (GAAP basis) except for property taxes which are recorded on the accrual basis when levied.

Expenditures are recorded when paid in cash (budgetary basis) as opposed to when liability is incurred (GAAP basis).

Therefore, timing, perspective and entity differences in excess (deficiency) of revenues and other sources of financial resources for the year ended May 31, 2020 there are no reconciling items.

Supplemental Information

Non-Major Governmental Funds

Combining Balance Sheet

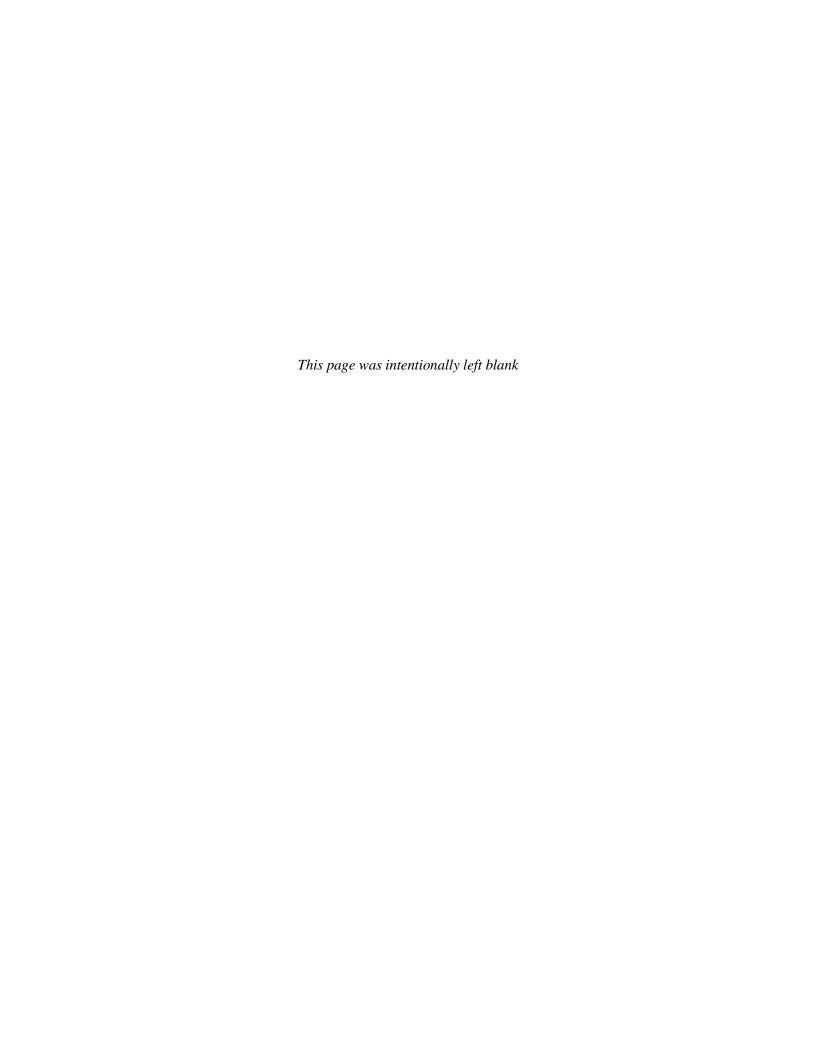
	Special Revenue		(Total		
	Prevention Fund	Memorial Fund	Truck Fund	Equipment Fund	Building Fund	Non-Major Funds
Assets						
Due from other funds	\$ 68,573	\$ 4,885	\$ 179,990	\$ 128,987	\$ 73,333	\$ 455,768
Total assets	68,573	4,885	179,990	128,987	73,333	455,768
Deferred Outflows of Resources						
None						
Total deferred outflows of resources						
Total assets and deferred outflows of resources	68,573	4,885	179,990	128,987	73,333	455,768
Liabilities						
None						
Total liabilities						
Deferred Inflows of Resources						
None						
Total deferred inflows of resources						
Fund Balance Nonspendable Restricted Committed	- -	- - 4.005	-	-		
Assigned	68,573	4,885	179,990 -	128,987	73,333	387,195 68,573
Unassigned						
Total fund balance	68,573	4,885	179,990	128,987	73,333	455,768
Total liabilities, deferred inflows of resources and fund balances	\$ 68,573	\$ 4,885	\$ 179,990	\$ 128,987	\$ 73,333	\$ 455,768

Supplemental Information

Non-Major Governmental Funds

Combining Statement of Revenues, Expenditures and Changes in Fund Balance

	Special 1	Revenue	(Capital Projects				
	Prevention Fund	Memorial Fund	Truck Fund	Equipment Fund	Building Fund	Non-Major Funds		
Revenues Intergovernmental	\$ -	\$ -	\$ -	\$ -	\$ -	\$ -		
Miscellaneous revenues	7,445					7,445		
Total revenues	7,445					7,445		
Expenditures								
Public safety- fire protection	12,639			35,191	90,272	138,102		
Total expenditures	12,639			35,191	90,272	138,102		
Excess (deficiency) of revenues over expenditures	(5,194)	-	-	(35,191)	(90,272)	(130,657)		
Other financing sources (uses): Proceeds from sale of assets Transfers in Transfers out	- - -	- - -	40,000	13,500 60,000	30,000	13,500 130,000		
Total other financing sources (uses)			40,000	73,500	30,000	143,500		
Excess (deficiency) of revenues and other sources over expenditures and other uses	(5,194)	-	40,000	38,309	(60,272)	12,843		
Beginning fund balance	73,767	4,885	139,990	90,678	133,605	442,925		
Ending fund balance	\$ 68,573	\$ 4,885	\$ 179,990	\$ 128,987	\$ 73,333	\$ 455,768		



HAGUE, SAHADY & CO., P.C.

CERTIFIED PUBLIC ACCOUNTANTS
126 President Avenue
Fall River, MA 02720
TEL. (508) 675-7889
FAX (508) 675-7859
www.hague-sahady.com

Independent Auditor's Report on Internal Control Over Financial Reporting and on Compliance and Other Matters Based on an Audit of Financial Statements Performed in Accordance with *Government Auditing Standards*

To the Operating Committee of Dunn's Corners Fire District Westerly, Rhode Island

We have audited, in accordance with the auditing standards generally accepted in the United States of America and the standards applicable to financial audits contained in *Government Auditing Standards* issued by the Comptroller General of the United States, the financial statements of the governmental activities, each major fund, and the aggregate remaining fund information of the Dunn's Corner Fire District ("the District"), as of and for the year ended May 31, 2020, and the related notes to the financial statements, which collectively comprise the District's basic financial statements and have issued our report thereon dated October 19, 2020.

Internal Control Over Financial Reporting

In planning and performing our audit of the financial statements, we considered the District's internal control over financial reporting (internal control) to determine the audit procedures that are appropriate in the circumstances for the purpose of expressing our opinions on the financial statements, but not for the purpose of expressing an opinion on the effectiveness of the District's internal control. Accordingly, we do not express an opinion on the effectiveness of the District's internal control.

A *deficiency in internal control* exists when the design or operation of a control does not allow management or employees, in the normal course of performing their assigned functions, to prevent, or detect and correct, misstatements on a timely basis. A *material weakness* is a deficiency, or a combination of deficiencies, in internal control such that there is a reasonable possibility that a material misstatement of the entity's financial statements will not be prevented, or detected and corrected on a timely basis. A *significant deficiency* is a deficiency, or combination of deficiencies, in internal control that is less severe than a material weakness, yet important enough to merit attention by those charged with governance.

Our consideration of internal control was for the limited purpose described in the preceding paragraph and was not designed to identify all deficiencies in internal control that might be material weaknesses or significant deficiencies. Given these limitations, during our audit we did not identify any deficiencies in internal control that we consider to be material weaknesses. However, material weaknesses may exist that have not been identified.

Compliance and Other Matters

As part of obtaining reasonable assurance about whether the District's financial statements are free from material misstatement, we performed tests of its compliance with certain provisions of laws, regulations, contracts, and grant agreements, noncompliance with which could have a direct and material effect on the determination of financial statement amounts. However, providing an opinion on compliance with those provisions was not an objective of our audit, and accordingly, we do not express such an opinion. The results of our tests disclosed no instances of noncompliance or other matters that are required to be reported under *Government Auditing Standards*.

Purpose of this Report

The purpose of this report is solely to describe the scope of our testing of internal control and compliance and the results of that testing, and not to provide an opinion on the effectiveness of the entity's internal control or on compliance. This report is an integral part of an audit performed in accordance with *Government Auditing Standards* in considering the entity's internal control and compliance. Accordingly, this communication is not suitable for any other purpose.

Hague, Sahady & Co., CPA's, P.C.

Hague, Sahady & Co. PC

Fall River, Massachusetts October 19, 2020